


		EN123	326-1:	2004				
Commercial document issued by:			LCTP Sobradelo de Valdeorras, 32300, Ourense,					
Location of the mine quarry:			Piz Go	s, Spain				
Date of sampling: December 20	Date of sampling: December 2015			Date of testing: January 2016				
This document records the con of the test results and the requi 1:2004								
Product description and commercial name			dale Ult	Conformity				
1. Dimensional tolerances								
Format			angles					
Deviation from declared length			m				Yes	
Deviation from declared width			m	Yes				
Deviation from declared squareness			m				Yes	
Deviation from straightness of e	edges	<1%					Yes	
Slate type for deviation from fla	Slate type for deviation from flatness			Very Smooth Sm ooth Normal Textured				
Deviation from flatness	Deviation from flatness			1.5%				
2. Thickness								
Slate type for packed thickness calculation					Normal	Textured		
Nominal thickness and variation	Nominal thickness and variation				+/- 35%		Yes	
3. Strength								
Characteristic MoR			sverse	39МРа	Longitudinal	58MPa	Yes	
Mean failure load			sverse	48Mpa	Longitudinal	69Мра	Yes	
4. Water absorption			0.32%	Yes				
5. Freeze thaw							NR	
6. Thermal cycle test				Yes				
7. Carbonate content		0.39	0.39%				Yes	
Sulphur dioxide Exposure tests	≤20% carbonate	S1	S1				Yes	
	>20% carbonate							
9. Non-carbonate carbon content			%	Yes				
10. External fire exposure			med to s	Yes				
11. Reaction to fire			med to s	Yes				
12. Release of dangerous substances			None in conditions of use as roofing or external cladding				Yes	



Date of sampling and testing

Kentdale Ultra



If more than on date is applicable to sampling or testing they

should be indicated against the individual test results

						ille illuividual test		
Product description			Slate for roofing and external cladding or carbonate slate for roofing and external cladding					
1. Dimensional To	olerances							
Length and width				Maximum deviation ± 5mm				
Deviation from squareness				Maximum deviation 1% of the length				
Deviation from straightness of edges Flatness: The limits of deviation from flatness is defined for four types of slate. The bevelled edges shall be applied to the convex face. Slates with deviation from flatness in excess of the limit may be used for special applications				Slate length ≤500mm Permitted deviation ≤5mm				
				Slate length >500mm Permitted deviation ≤1% of the length				
				Slate type				
				Very smooth				
				Smooth				
				Normal				
Tor opoolar applied				Textured				
2. Trickness in be Lc 3. Strength or	below. Longitudinal and transverse bending strength and modulus of rupture; there is no limit for bending strength							
$e_l = x \sqrt{\frac{l}{R_{cl}}}$ Where $e_l \text{ is the } e_t is th$				e longitudinal thickness in millimeters(mm) e transverse thickness, in millimeters (mm) e length of slate, in millimeters (mm) e width of the slate, in millimeters(mm) e characteristic transverse modulus of rupture in megapascals (MPa) e characteristic longitudinal modulus of rupture in megapascals (Mpa)				
National factor x	Country	Transverse	Longitudi		Country	Transverse	Longitudinal	
	Belgium	1.35	1.35		Italy	1.2	1.2	
	France	1.25	1.4		Spain	1.2	1.2	
	+							

Those countries that have not declared a national value should select a value or a pair of values in relation to their countries climate and traditional construction techniques. It should not be less than the minimum value or pair of values given above.


UK

individual thickness of the slate $^{e_{bi}}$. The basic individual thickness is increased in relation to the slates performance in the appropriate sulfur dioxide test as shown in 7 and 8 below. For a significant difference between the longitudinal and transverse modulus of rupture the t-statistic is greater than 2.021

Germany 1.2


 e_l and e_t are determined by using the length/ and the width b of the slates. The maximum value determined is the basic





4. Water	absorption	The water absorption of slates shall not exceed 0.6% unless they can satisfy the requirements of the free-thaw test.					
5. Freeze	e-thaw test	strength using a one-sided St	n greater than 0.6% shall show udent's t-test at the 2.5% significe not required to undergo a free.	cant level (slates wi			
6. Therm	al cycle test:	The following table explains the	ne meaning of the test codes:				
Code	Code Observation in the test						
T1	affect the structu	appearance. Surface oxidation of metallic minerals. Color changes that neither sture nor form runs of discoloration.					
T2	Oxidation or app structural change	on or appearance changes of the metallic inclusions with runs of discoloration but without ral changes.					
Т3	formation of hole	or appearance changes of metallic minerals which penetrate the slate and risk the					
methods			water penetration should only to showing exfoliation splitting or				
7. Carboi	nate content.	dioxide exposure test procedure should be carried out and, together with the strength, the minimum nominal thickness of the product. If the carbonate content is less than 20% then the sulfur dioxide exposure test procedure in EN 12326-2:2000, 15.1, applies. If the carbonate content is 20% or more, the sulfur dioxide exposure tests procedure in EN 12326-2:2000, 15.2 apply. The minimum thickness is calculated using the table below.					
8. Minima	al nominal thicknes	s in relation to carbonate conte	nt and sulfur dioxide exposure o	code.			
Carbonate content %		SO ₂ exposure test code from EN 12326-2:2000, 15.1	Depth of softened layer from EN12326-2:2000, 15.2	Thickness adjustment			
		S1		None			
≤5.0		S2		<i>e</i> _{bi} +5%			
		S3		e_{bi} ≥8.0 mm or switch to the tes in EN 12326-2:2000, 15.2			
>5.0 <20.0		S1		<i>e</i> _{bi} +5%			
		S2		<i>e</i> _{bi} +10%			
		S3		e_{bi} ≥8.0mm or switch to the test in EN 12326-2:2000, 15.2			
≥20.0			0-0.7mm	$e_{bi} + 0.5 \text{mm} + 7t^2$			
e_{bi} is the t is the th	basic individual th	ickness obtained from 3 above ened layer obtained from EN 12	in millimeters 2326-2:2000, 15.2 in millimeters				
		ontent: The non-carbonate conte					





BS EN 12326-1:2004 Testing Explained

BS EN 12326-1:2004 is the new European standard for slate and stone products for discontinues roofing or cladding. This replaces the old BS 680-2:1971.

Following is a brief explanation, explaining the tests and standards our slate reaches in order to conform to the new standard.

1. Dimensions

Tolerances are provided for the length, width, individual thickness, flatness, rectangularity and edge deviation, of the slate being tested.

The packed thickness for 100 slates must be calculated for every pallet to allow for the calculation of the average roofing slate thickness, with a reduction applied on the surface finish.

2. Flexural Strength

The slate test samples are supported on two bars and a third central bar is pushed down on the slate until failure occurs. The test is carried out both parallel and perpendicular to the long edge of the roofing slate. From the results gained a characteristic modulus of rupture is calculated (basically a ratio) and the larger of the two values is used for calculating the minimum individual thickness of the roofing slate.

4. Water Absorption

The slate is dried to a constant weight; it is then immersed in water. The absorption percentage is determined via the difference in mass. If the value obtained is less than 0.6%, the slate is classed as A1, whereas, if it is above 0.6% it is classed A2.

5. Freeze-Thaw Test

This test is only required on A2 classed slates. The slate is submitted to 100 cycles of freezing in air, followed by thawing in water, once this is complete the flexural strength test is repeated. If there is a significant change in results, the slate is deemed not suitable and does not pass the European standard.

Non-Carbonate Content

This test verifies the amount of graphite present in the slate, as well as oils and other organic matter. If the slate contains in excess of 2% graphite, it fails the test and does not pass the European standard.

Carbonate Content

These groups determine the thickness of the slate. The groups also determine the method of sulphur dioxide testing,

Sulphur Dioxide Exposure For Slate With Less Than 20% Carbonate

The slate is exposed to sulphur dioxide at two different concentrations for a duration of 21 days. Depending upon changes during the test, one of 3 codes will be given. The code is then used to apply a thickness adjustment, depending on the carbonate content of the slate.

UK Slate Limited www.slate.uk.com





Sulphur Dioxide Exposure For Slates With More Than 20% Carbonate

The slate is subjected to surface scraping before and after exposure to sulphur dioxide vapor. After each exposure there is an increase in material removed, this carries on until the depth of softening is reached. A thickness adjustment is then applied to all slates, except for in the case where the softened layer is greater than 0.7mm.

Thermal Cycle Test

The slate is subjected to 20 cycles of immersion in water immediately followed by drying at 100 degrees Celsius, upon completion an inspection occurs for the presence of potentially harmful mineral components:

- T1- for slate with colour changes that do not affect the structure and form runs of discoloration.
- T2- for slates with colour runs that do not cause structural change.
- T3- for slates where holes may be formed from the oxidization of inclusion.

If exfoliation, splitting or other structural changes occur, the roofing slate does not pass the test and is therefore not up to European standard.

Petrographic Examination

Geological appraisal that includes optical microscopy, x-ray diffraction and scanning electron microscopy. This examination determines the type of roofing slate and weather there is any presence of harmful or dangerous structures or minerals.